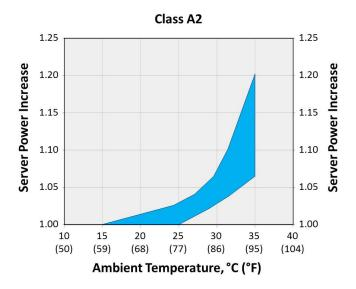
Errata to Thermal Guidelines for Data Processing Environments 3rd Edition

September 6, 2012

Page 25: Replace Figure 2.6 with the following (no change to caption):



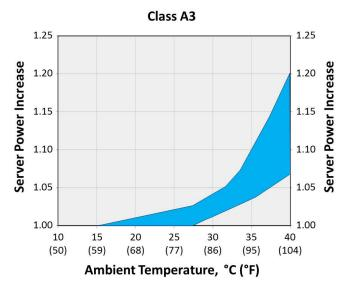


Figure 2.6 Server power increase (Class A3 is an estimate) versus ambient temperature for Classes A2 and A3.

Page 25 Third line from the bottom, "4% to 8%" should be "3% to 7%."

Page 26: Replace Figure 2.7 with the following (no change to caption):

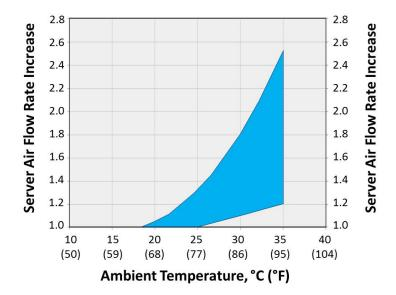


Figure 2.7 Server flow rate increase versus ambient temperature increase.