Errata to Principles of Heating, Ventilating, and Air Conditioning 2/21/06

For online access to these errata as well as updates to other publications, go to www.ashrae.org/updates.

Page	<u>Errata</u>
23	Graphic is cut off.
24	Graphic is cut off.
25	Graphic is cut off.
313	Graphic is cut off.

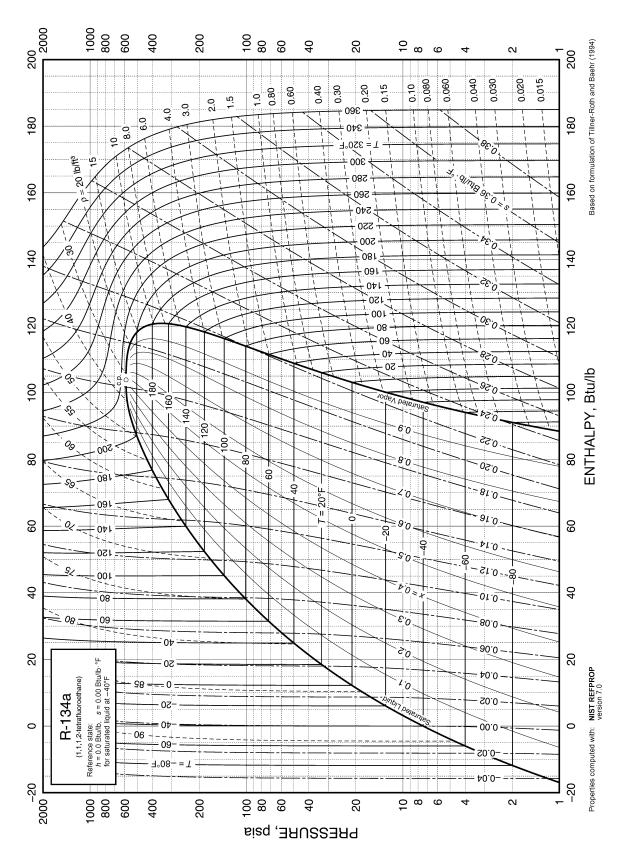


Fig. 2-5 Pressure-Enthalpy Diagram for Refrigerant 134a (Figure 8, chapter 20, 2005 ASHRAE Handbook—Fundamentals)

Principles of HVAC

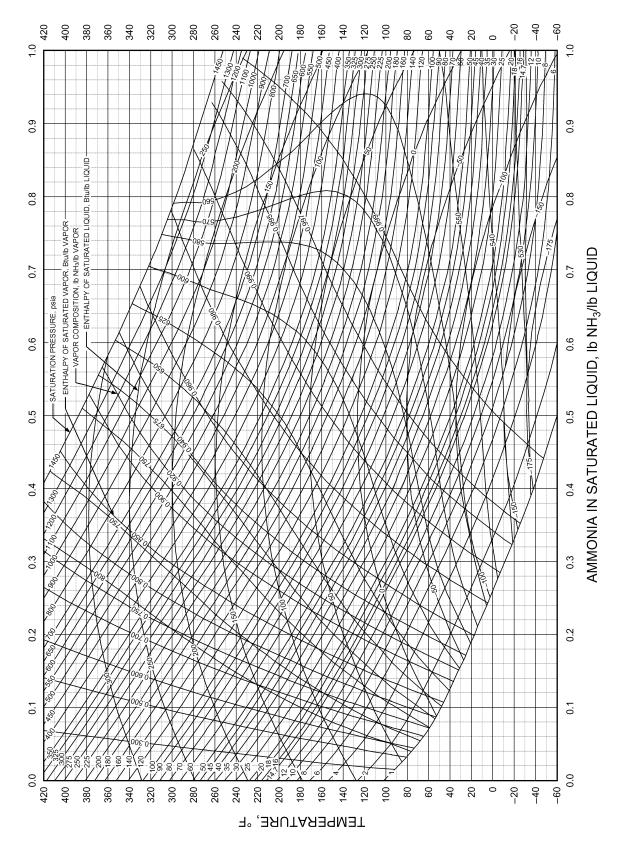


Fig. 2-6 Enthalpy-Concentration Diagram for Aqua-Ammonia (Figure 33, chapter 20, 2005 ASHRAE Handbook—Fundamentals)

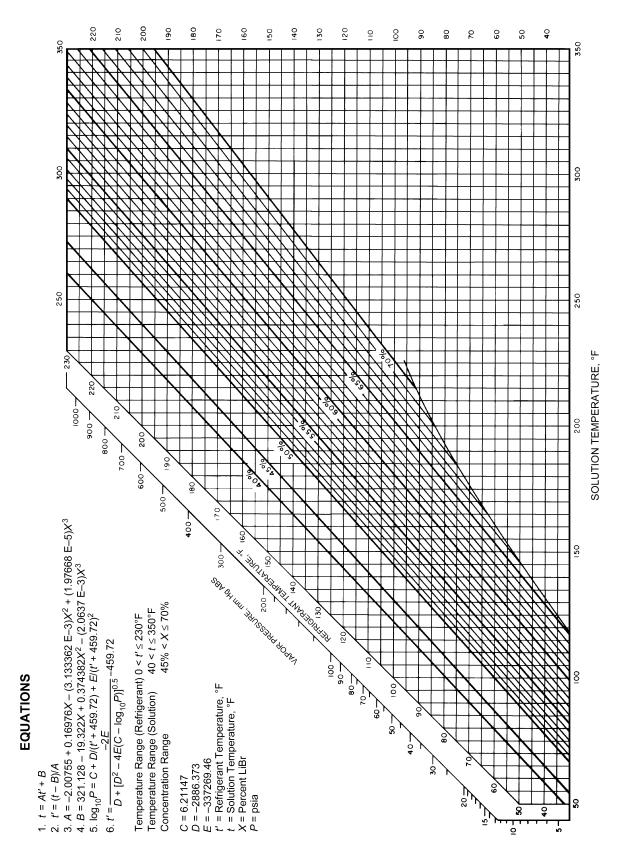


Fig. 2-7a Equilibrium Chart for Aqueous Lithium Bromide Solutions (Figure 35, chapter 20, 2005 ASHRAE Handbook—Fundamentals)

Duct and Pipe Sizing 313




Fig. 9-2 SI Friction of Air in Straight Ducts (Figure 9, chapter 35, 2005 ASHRAE Handbook—Fundamentals)